

#### **FLOORS 11, 22**

A514

**1 BEDROOM** 

FLOORS 5 - 12 & 14 - 29

08

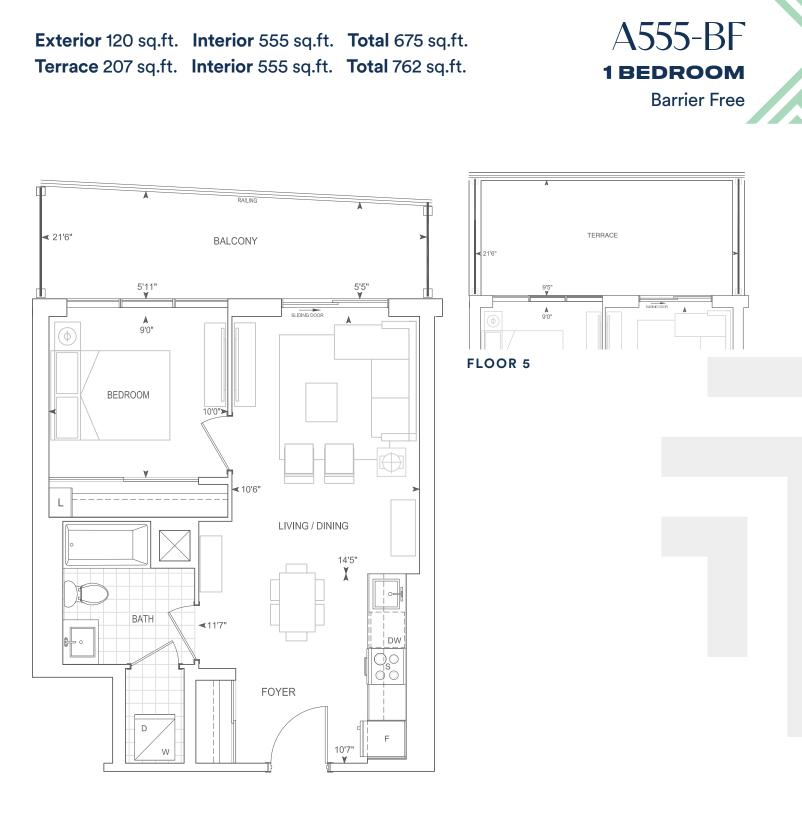
03


09

10

01

02

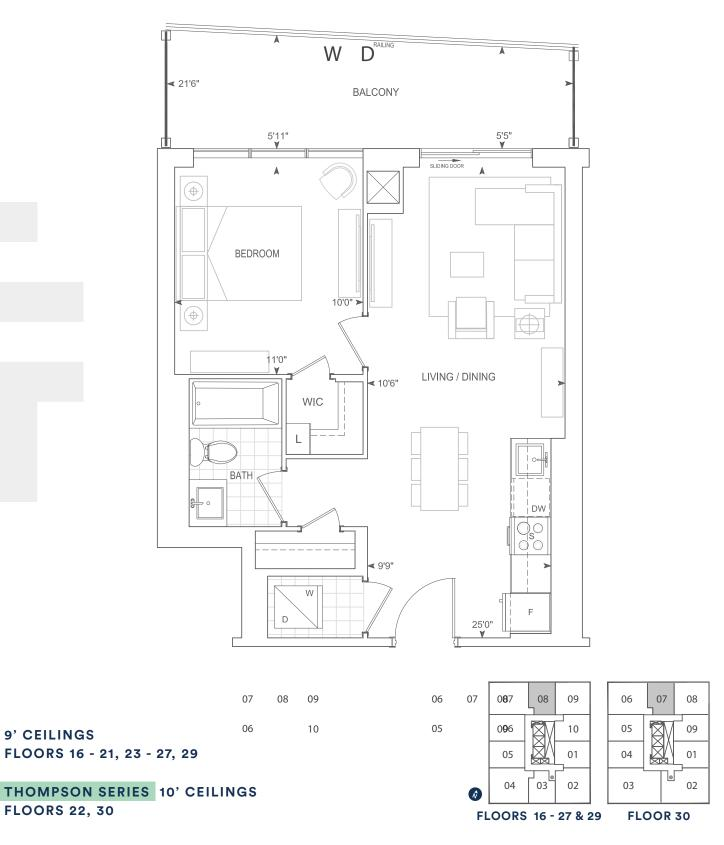




9' CEILINGS FLOORS 5 - 10, 12, 14-15, 28

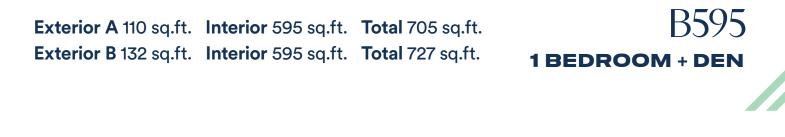
## THOMPSON SERIES 10' CEILINGS FLOOR 11

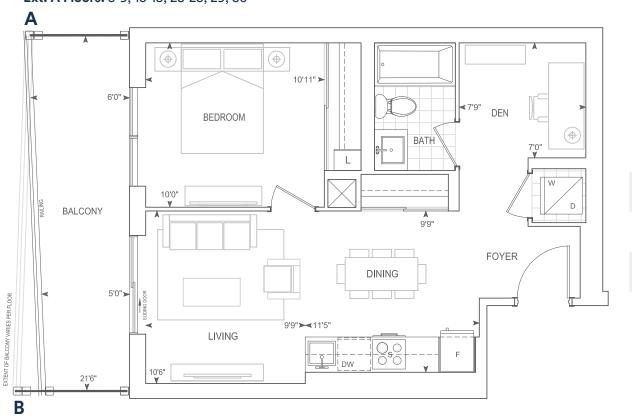




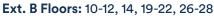
A555

**1 BEDROOM** 





## Ext. A Floors: 5-9, 15-18, 23-25, 29, 30





## B614 1 вергоом + den

**Exterior A** 112 sq.ft. **Interior** 614 sq.ft. **Total** 726 sq.ft. **Exterior B** 130 sq.ft. **Interior** 614 sq.ft. **Total** 744 sq.ft.

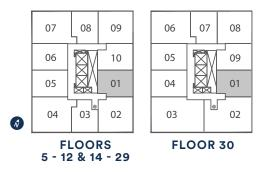


Ext. A Floors: 10-12, 14, 19-22, 26-28

Ext. B Floors: 5-9, 15-18, 23-25, 29, 30

9' CEILINGS FLOORS 5 - 10, 12, 14 - 21, 23 - 29

# THOMPSON SERIES 10' CEILINGS FLOORS 11, 22, 30

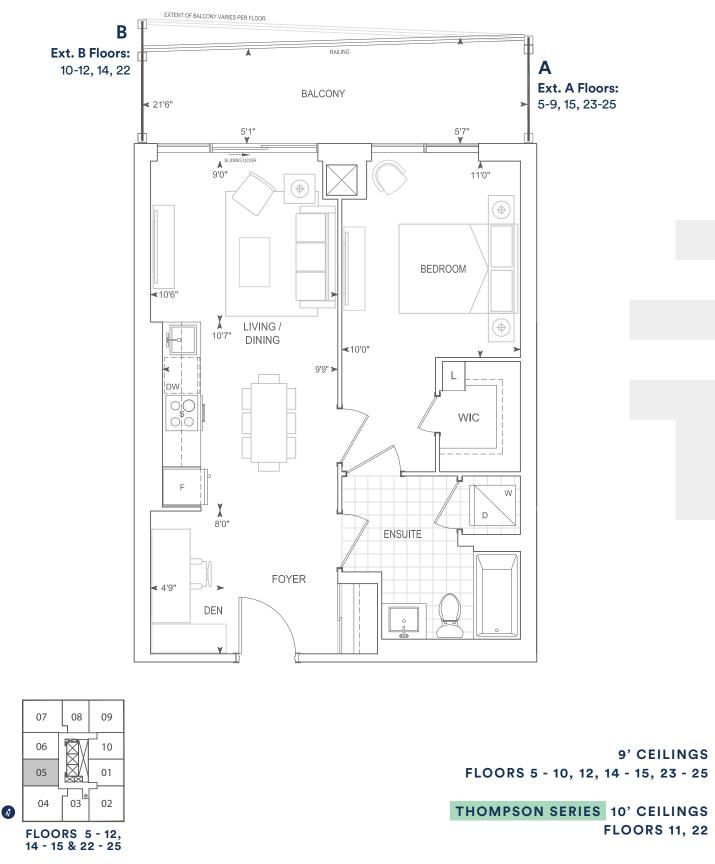




**Barrier Free** 

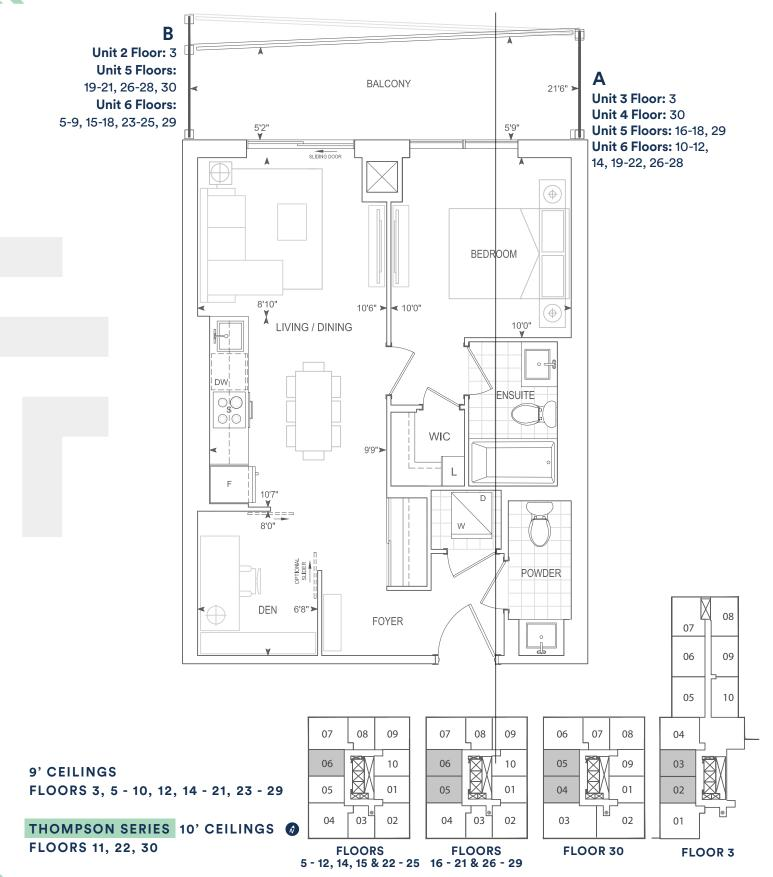
B637-BF

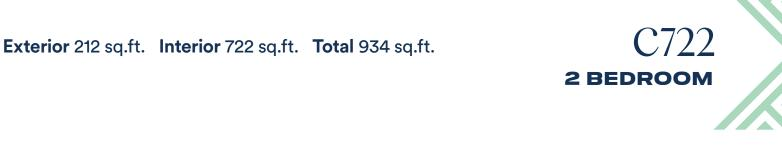
**1 BEDROOM + DEN** 



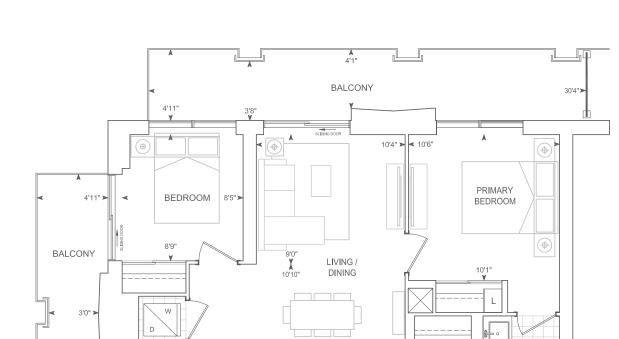
# B637 1 ведгоом + den

**Exterior A** 110 sq.ft. **Interior** 637 sq.ft. **Total** 747 sq.ft. **Exterior B** 129 sq.ft. **Interior** 637 sq.ft. **Total** 766 sq.ft.





ENSUITE



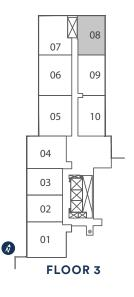
0.0

DW

BATH

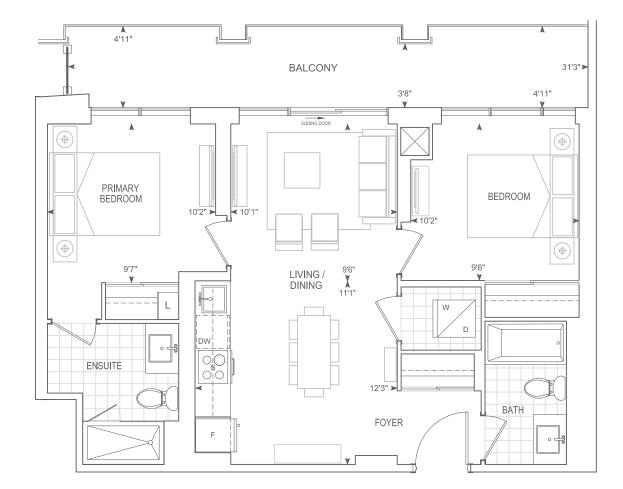
11'4'

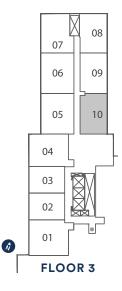
FOYER



17'6'

9' CEILINGS FLOOR 3



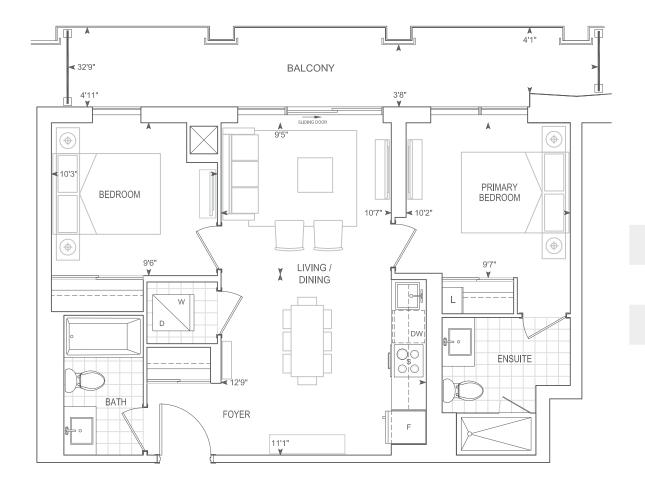


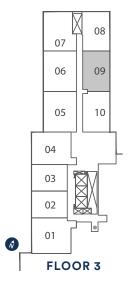
## 9' CEILINGS FLOOR 3

C735

2 BEDROOM







9' CEILINGS FLOOR 3

C736

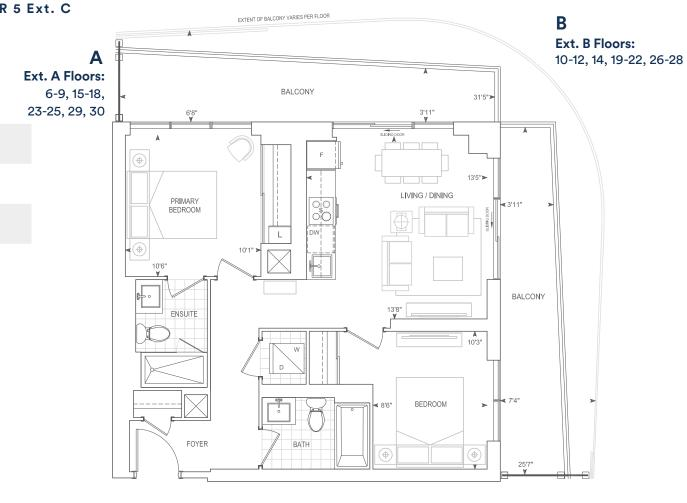
2 BEDROOM

# C756 2 BEDROOM

Exterior A 227 sq.ft. Interior 756 sq.ft. Total 983 sq.ft. Exterior B 421 sq.ft. Interior 756 sq.ft. Total 1,177 sq.ft. Exterior C 258 sq.ft. Interior 756 sq.ft. Total 1,014 sq.ft.

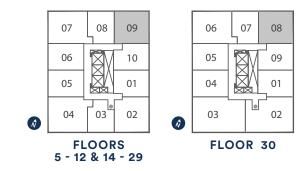


#### FLOOR 5 Ext. C



## 9' CEILINGS FLOORS 5 - 10, 12, 14 - 21, 23 - 29

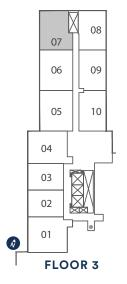
## **THOMPSON SERIES** 10' CEILINGS FLOORS 11, 22, 30



FOYER

BATH





**<** 30'2'

9' CEILINGS FLOOR 3

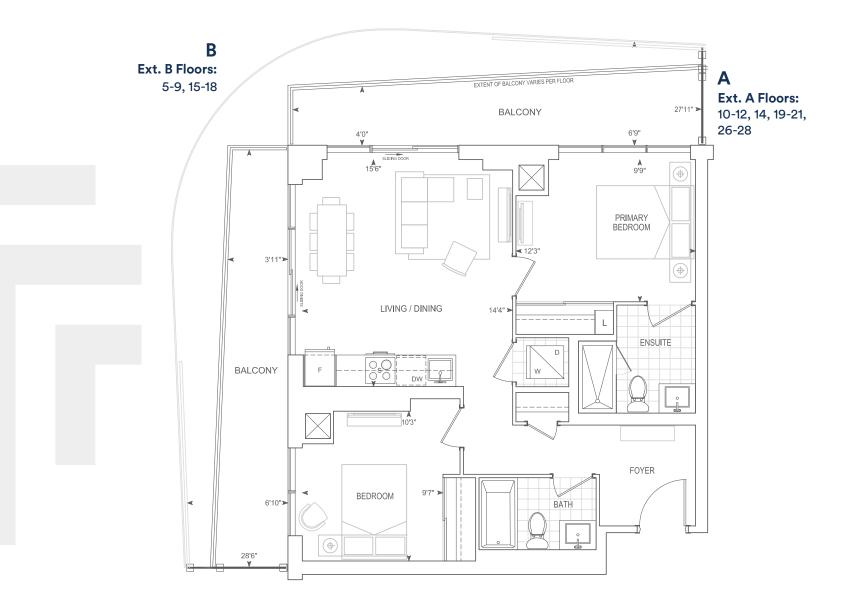
28'0'

C808

2 BEDROOM

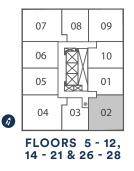


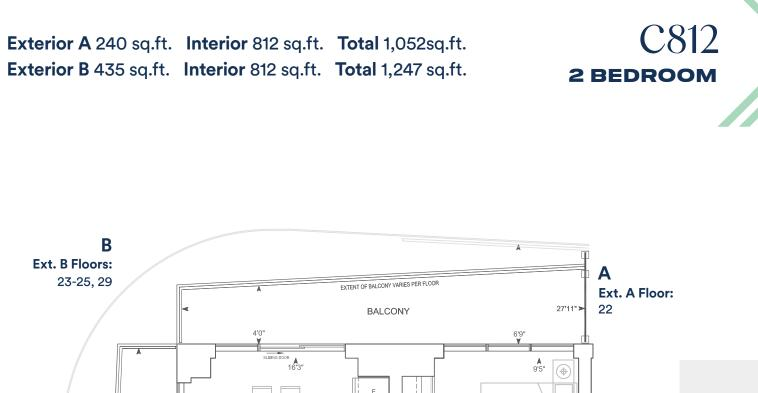
Exterior A 240 sq.ft. Interior 812 sq.ft. Total 1,052 sq.ft. Exterior B 435 sq.ft. Interior 812 sq.ft. Total 1,247 sq.ft.

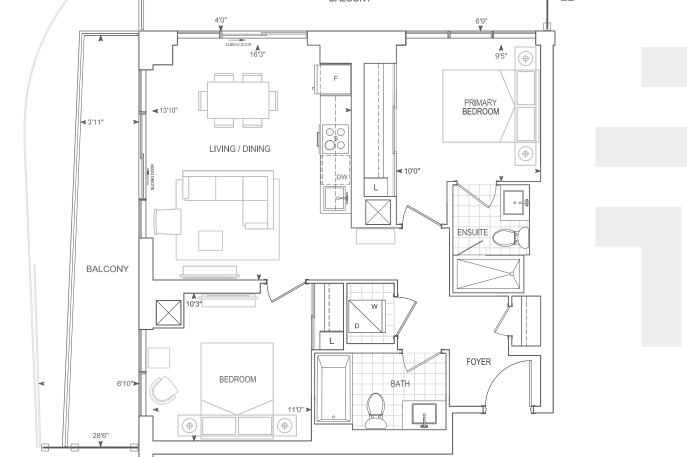


## 9' CEILINGS FLOORS 5 - 10, 12, 14 - 21, 26 - 28

### THOMPSON SERIES 10' CEILINGS FLOOR 11







## 9' CEILINGS FLOORS 23 - 25, 29

## THOMPSON SERIES 10' CEILINGS FLOOR 22

Dimensions, specifications, layouts, location of materials and fixtures, tile floor patterns and architectural detailing (including window size and location and door size, location and swing) are approximate only and are subject to change or modifications, without notice. Actual usable floor space varies from stated floor area. Orientation of suite may be reverse and Purchaser agrees to accept same. Balconies, terraces and patios are exclusive use common elements shown for display purposes only and location and size are subject to change without notice. All illustrations are artist concept only. The provisions of Schedule "X" of this Agreement, including Section 6 and 38 apply to this Schedule. E. & O.E. May 2023

07

06

05

04

Ŵ

08

03

FLOORS 22 - 25 & 29

09

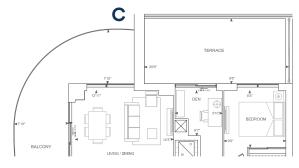
10

01

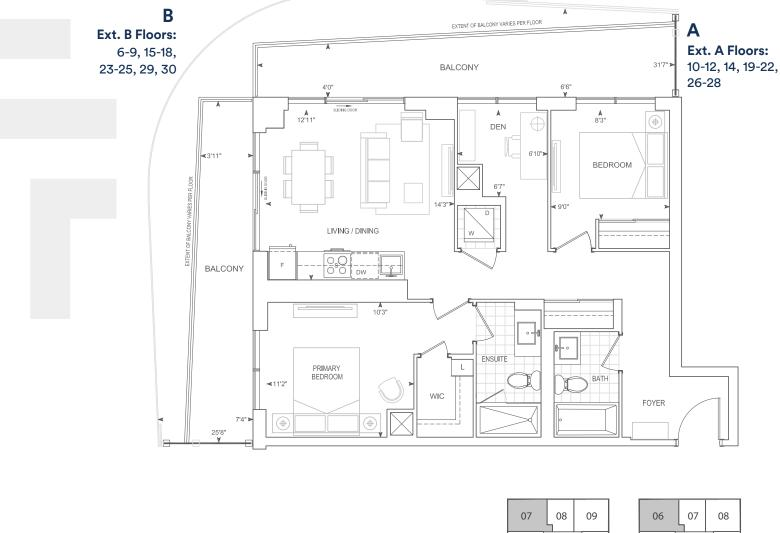
02

## D880 2 BEDROOM + DEN

Exterior A 248 sq.ft.Interior 880 sq.ft.Total 1,128 sq.ft.Exterior B 450 sq.ft.Interior 880 sq.ft.Total 1,330 sq.ft.Exterior C 489 sq.ft.Interior 880 sq.ft.Total 1,369 sq.ft.



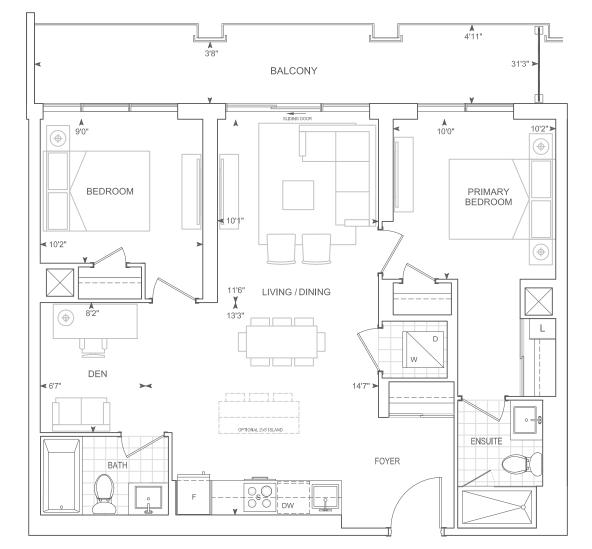
#### FLOOR 5 Ext. C

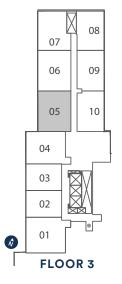


## 9' CEILINGS FLOORS 5 - 10, 12, 14 - 21, 23 - 29

# THOMPSON SERIES 10' CEILINGS FLOORS 11, 22, 30







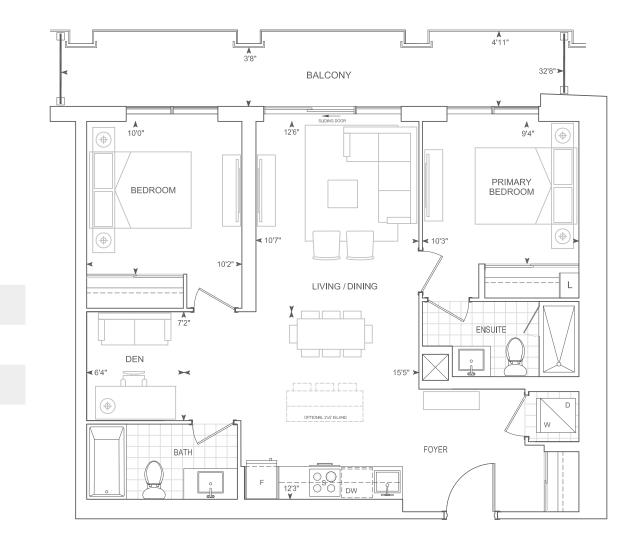
9' CEILINGS FLOOR 3

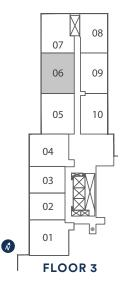
D902

2 BEDROOM + DEN

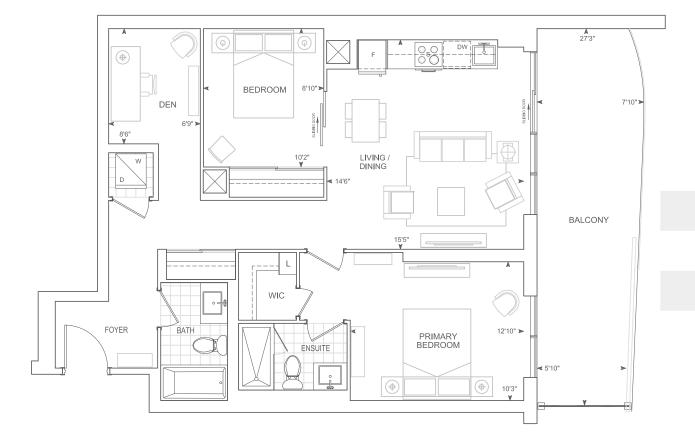
2 BEDROOM + DEN

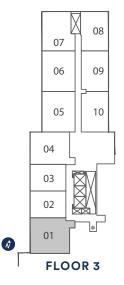
D903





9' CEILINGS FLOOR 3





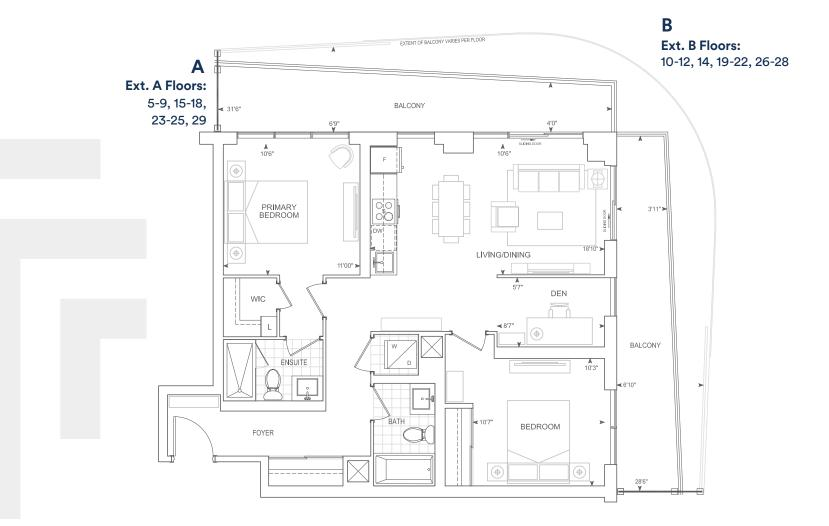
9' CEILINGS FLOOR 3

D956

2 BEDROOM + DEN

## D957 2 bedroom + den

**Exterior A** 261 sq.ft. **Interior** 957 sq.ft. **Total** 1,218 sq.ft. **Exterior B** 459 sq.ft. **Interior** 957 sq.ft. **Total** 1,416 sq.ft.

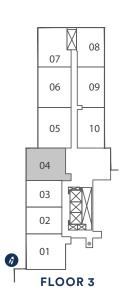


## 9' CEILINGS FLOORS 5 - 10, 12, 14 - 21, 23 - 29

### THOMPSON SERIES 10' CEILINGS FLOORS 11, 22



BALCONY **<** 25'9" 5'0' ▲ 13'6"  $( \ )$ PRIMARY BEDROOM  $( \mathbf{\Phi} )$ LIVING/DINING **<** 10'2" ◄12'10" WIC 16'1 **A** 8'1" SLIDER L BEDROOM ENSUITE **\$**9'0'  $(\mathbf{\Phi})$ BATH DEN 8'10" LAUNDRY

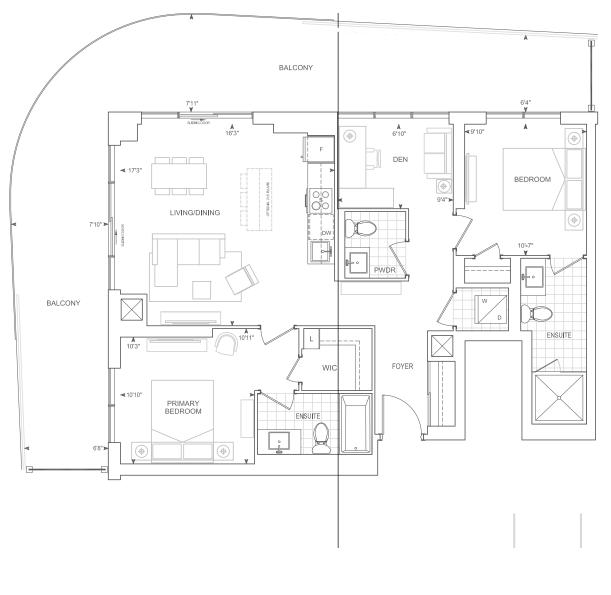


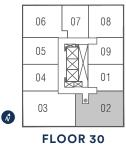
## 9' CEILINGS FLOOR 3

D974

2 BEDROOM + DEN

# D1062 2 bedroom + den





## THOMPSON SERIES 10' CEILINGS

## FLOOR 30

Exterior 321 sq.ft. Interior 1227 sq.ft. Total 1,548 sq.ft.



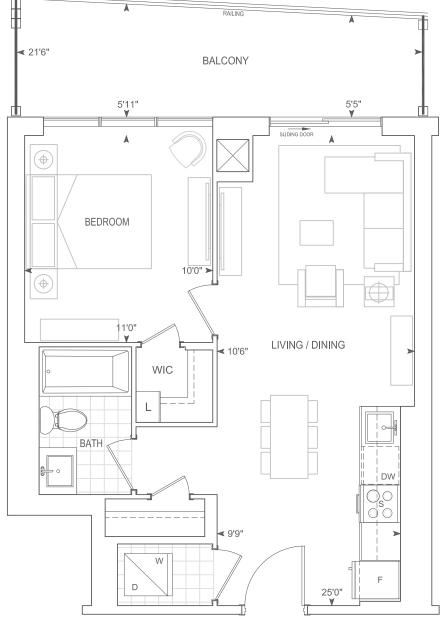


## THOMPSON SERIES 10' CEILINGS FLOOR 30

Dimensions, specifications, layouts, location of materials and fixtures, tile floor patterns and architectural detailing (including window size and location and door size, location and swing) are approximate only and are subject to change or modifications, without notice. Actual usable floor space varies from stated floor area. Orientation of suite may be reverse and Purchaser agrees to accept same. Balconies, terraces and patios are exclusive use common elements shown for display purposes only and location and size are subject to change without notice. All illustrations are artist concept only. The provisions of Schedule "X" of this Agreement, including Section 6 and 38 apply to this Schedule. E. & O.E. May 2023

FLOOR 30

# Penthouse Suites & Townhomes





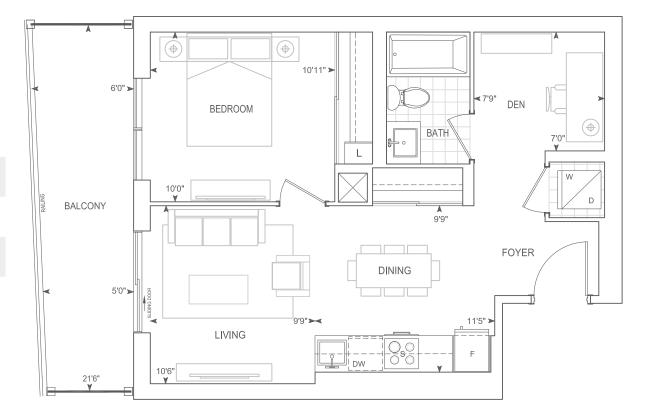
## PENTHOUSE 10' CEILINGS

A555 PH

**1 BEDROOM** 

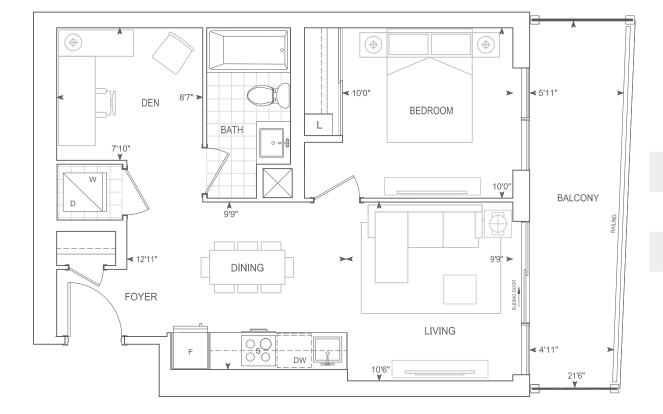
Exterior 110 sq.ft. Interior 595 sq.ft. Total 705 sq.ft.

# B595 PH 1 bedroom + den





## PENTHOUSE 10' CEILINGS





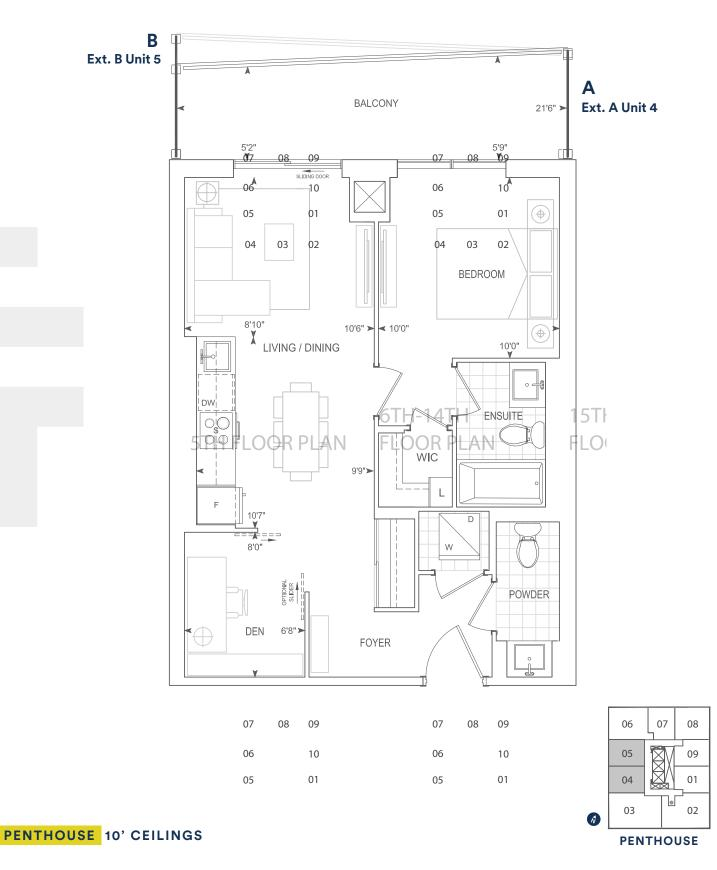
## PENTHOUSE 10' CEILINGS

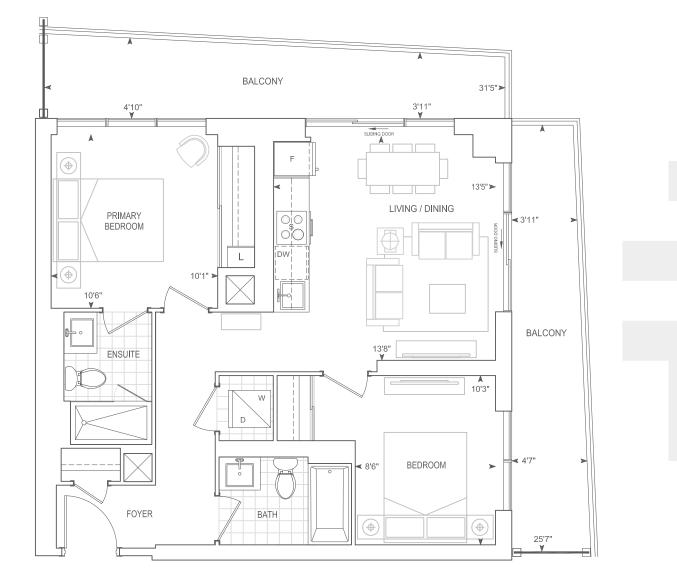
B614 PH

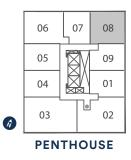
**1 BEDROOM + DEN** 

# B637 PH 1 bedroom + den

**Exterior A** 110 sq.ft. **Interior** 637 sq.ft. **Total** 747 sq.ft. **Exterior B** 129 sq.ft. **Interior** 637 sq.ft. **Total** 766 sq.ft.





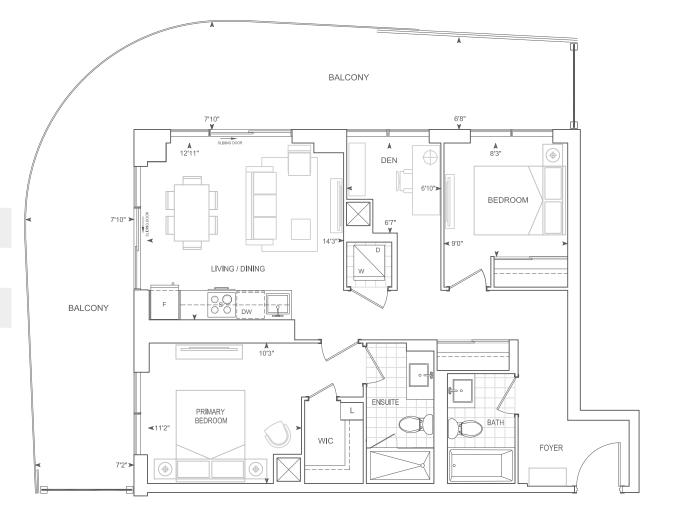


## PENTHOUSE 10' CEILINGS

C756 PH

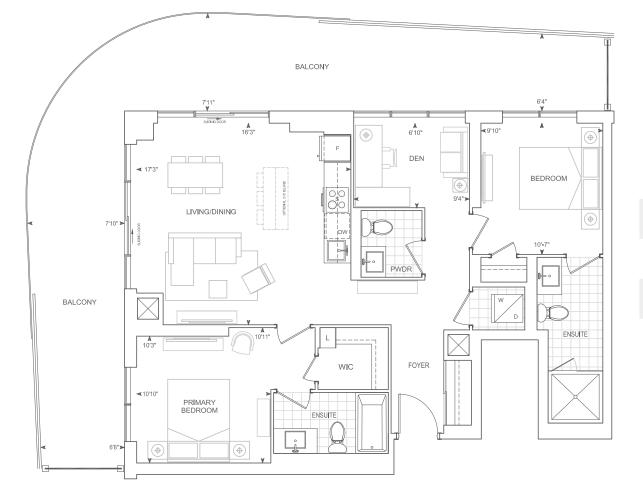
2 BEDROOM


# D880 PH 2 bedroom + den





## PENTHOUSE 10' CEILINGS





## PENTHOUSE 10' CEILINGS

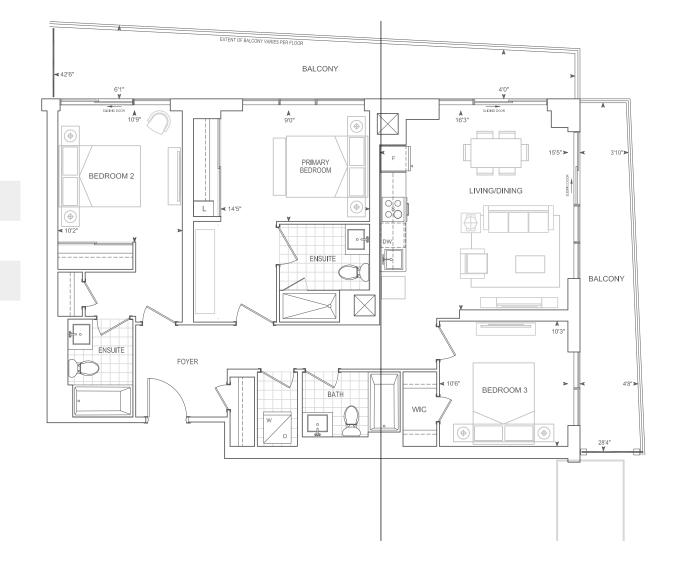
D1062 PH


2 BEDROOM + DEN

Exterior 321 sq.ft. Interior 1,227 sq.ft. Total 1,548 sq.ft.

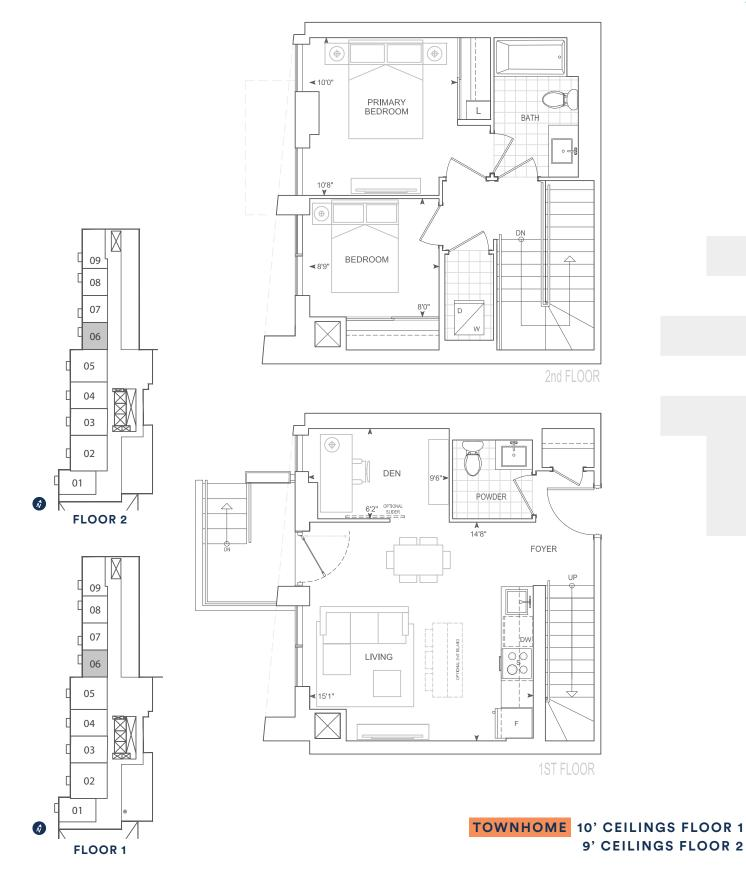
## E1227-BF PH **3 bedroom**

**Barrier Free** 





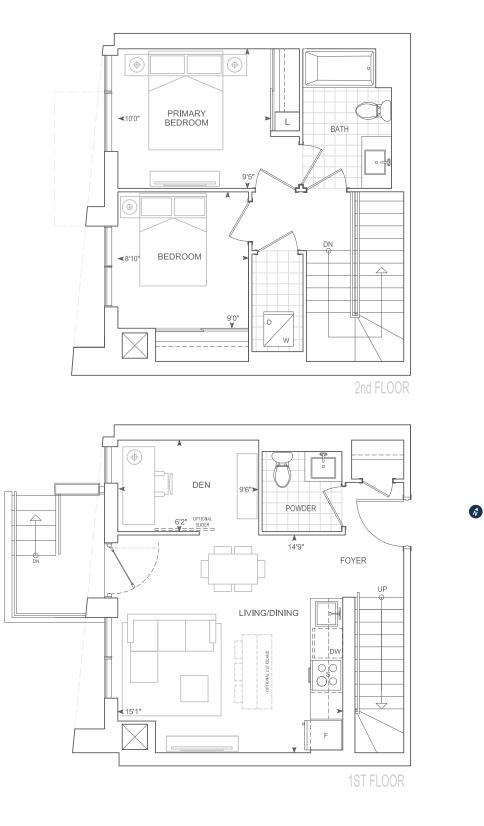
## PENTHOUSE 10' CEILINGS

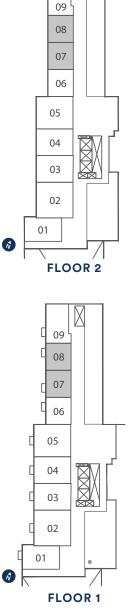


TH919

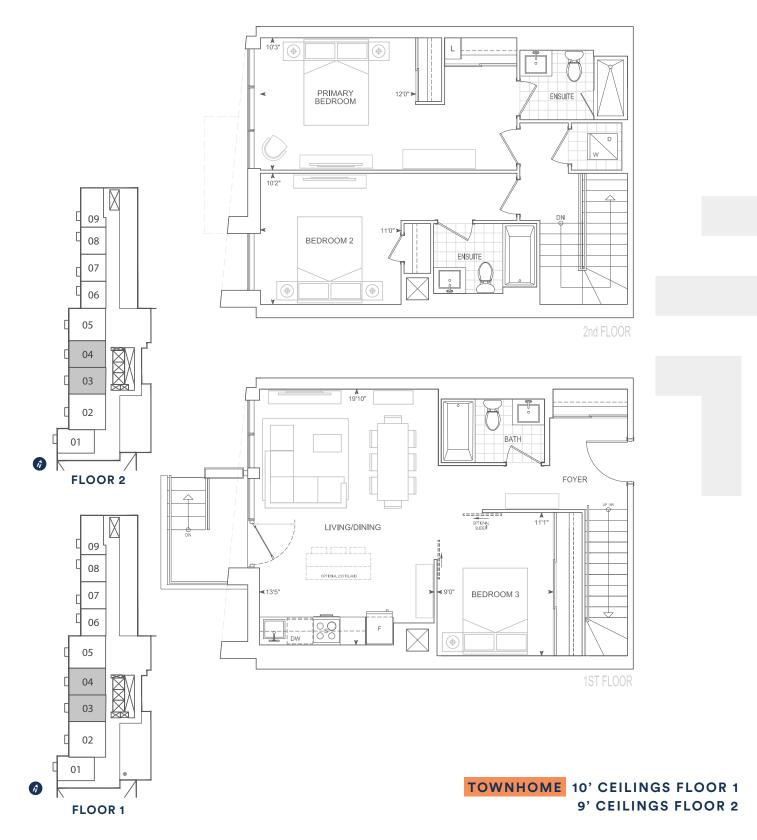
2 BEDROOM + DEN

# TH920 2 bedroom + den





## TOWNHOME 10' CEILINGS FLOOR 1 9' CEILINGS FLOOR 2



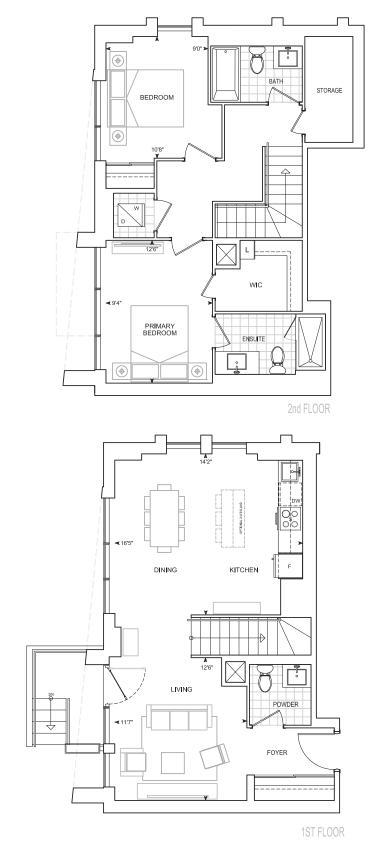
Dimensions, specifications, layouts, location of materials and fixtures, tile floor patterns and architectural detailing (including window size and location and door size, location and swing) are approximate only and are subject to change or modifications, without notice. Actual usable floor space varies from stated floor area. Orientation of suite may be reverse and Purchaser agrees to accept same. Balconies, terraces and patios are exclusive use common elements shown for display purposes only and location and size are subject to change without notice. All illustrations are artist concept only. The provisions of Schedule "X" of this Agreement, including Section 6 and 38 apply to this Schedule. E. & O.E. May 2023

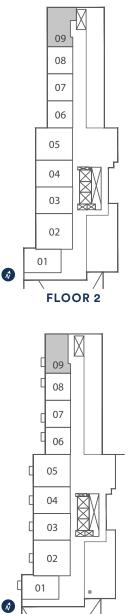
 $\langle \cdot \rangle$ 

TH1299

**3 BEDROOM** 

Exterior 23 sq.ft. Interior 1,315 sq.ft. Total 1,338 sq.ft.





**FLOOR 1** 

## TOWNHOME 10' CEILINGS FLOOR 1 9' CEILINGS FLOOR 2

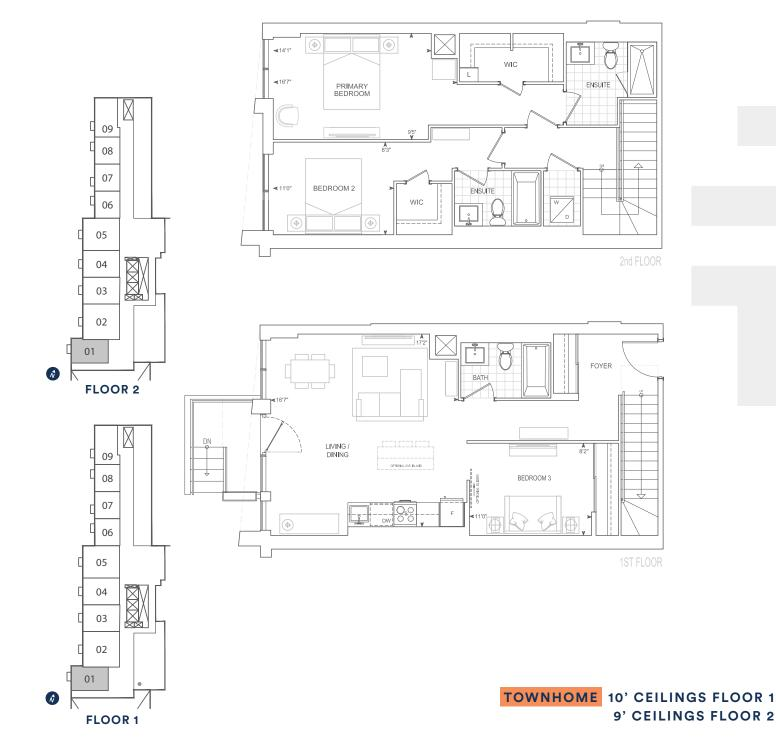
TH1315

2 BEDROOM

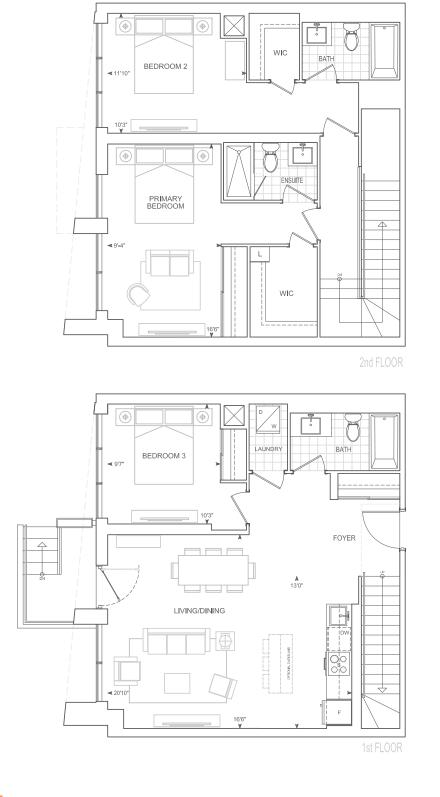


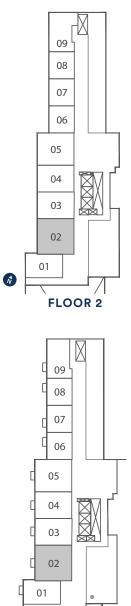
TH1405

**3 BEDROOM** 



**Exterior** 23 sq.ft. **Interior** 1,531 sq.ft. **Total** 1,554 sq.ft.





Ŵ

**FLOOR 1** 

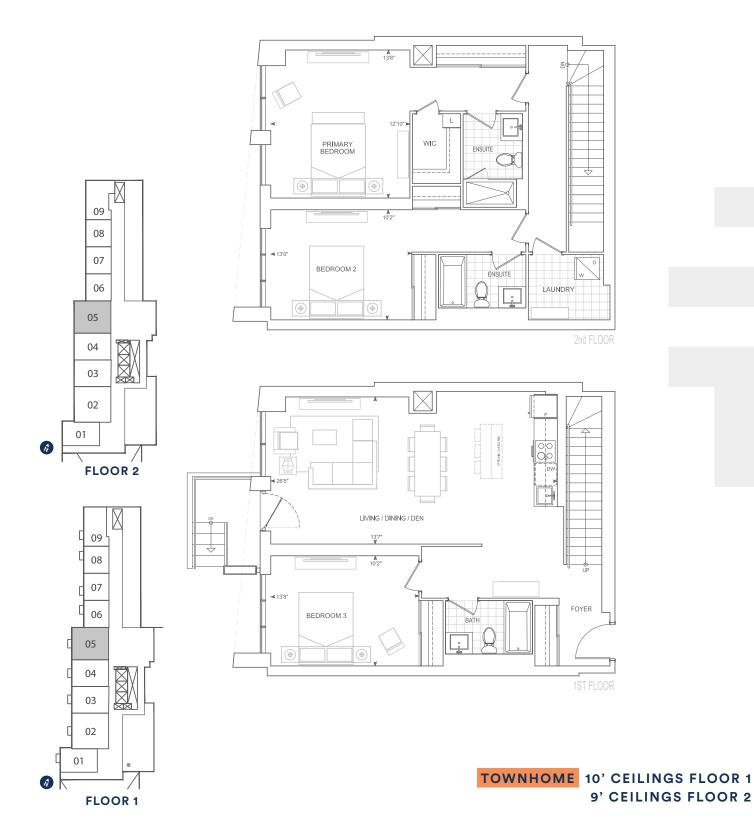
#### TOWNHOME 10' CEILINGS FLOOR 1 9' CEILINGS FLOOR 2

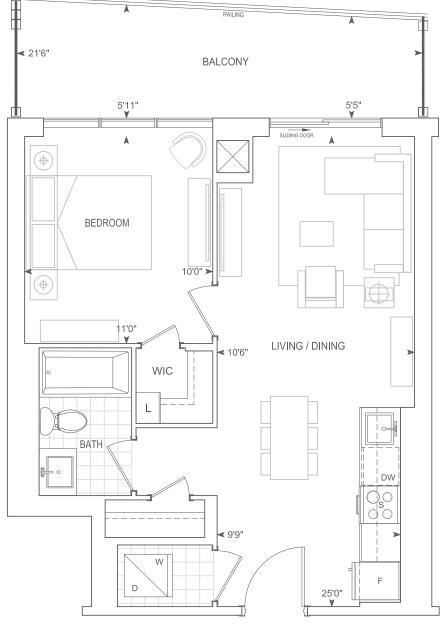
Dimensions, specifications, layouts, location of materials and fixtures, tile floor patterns and architectural detailing (including window size and location and door size, location and swing) are approximate only and are subject to change or modifications, without notice. Actual usable floor space varies from stated floor area. Orientation of suite may be reverse and Purchaser agrees to accept same. Balconies, terraces and patios are exclusive use common elements shown for display purposes only and location and size are subject to change without notice. All illustrations are artist concept only. The provisions of Schedule "X" of this Agreement, including Section 6 and 38 apply to this Schedule. E. & O.E. May 2023

TH1531

**3 BEDROOM** 

**3 BEDROOM** 





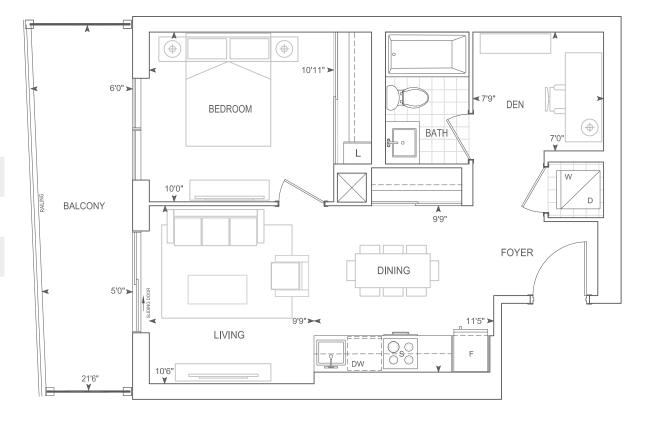


A555 PH

**1 BEDROOM** 


Exterior 110 sq.ft. Interior 595 sq.ft. Total 705 sq.ft.

# B595 PH 1 bedroom + den





# PENTHOUSE 10' CEILINGS



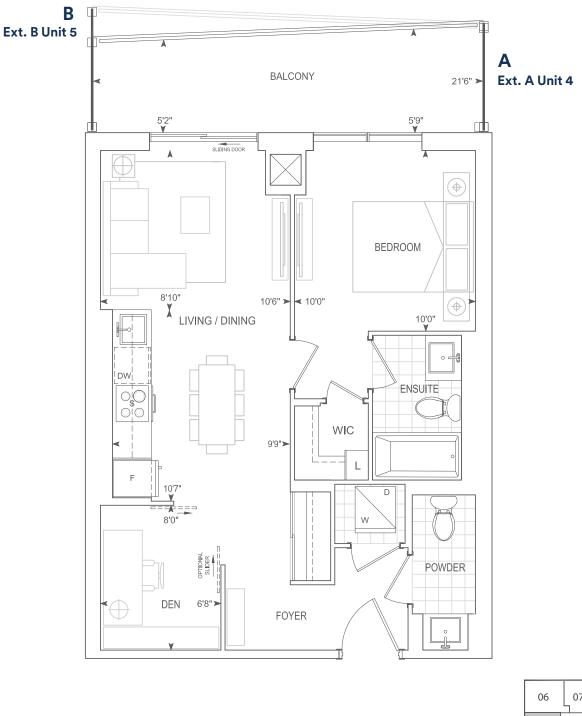


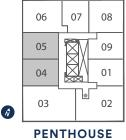
B614 PH

**1 BEDROOM + DEN** 

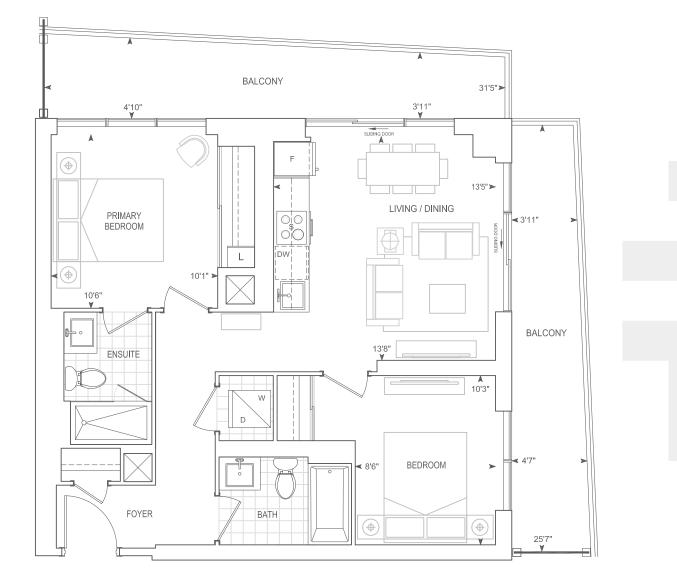
# B637 PH 1 bedroom + den


**Exterior A** 110 sq.ft. **Interior** 637 sq.ft. **Total** 747 sq.ft. **Exterior B** 129 sq.ft. **Interior** 637 sq.ft. **Total** 766 sq.ft.





# PENTHOUSE 10' CEILINGS






C756 PH


2 BEDROOM


# D880 PH 2 bedroom + den





## PENTHOUSE 10' CEILINGS





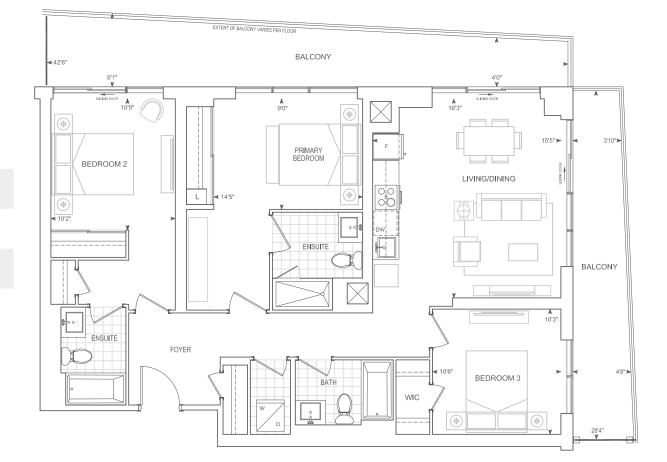
D1062 PH


2 BEDROOM + DEN

Exterior 321 sq.ft. Interior 1,227 sq.ft. Total 1,548 sq.ft.

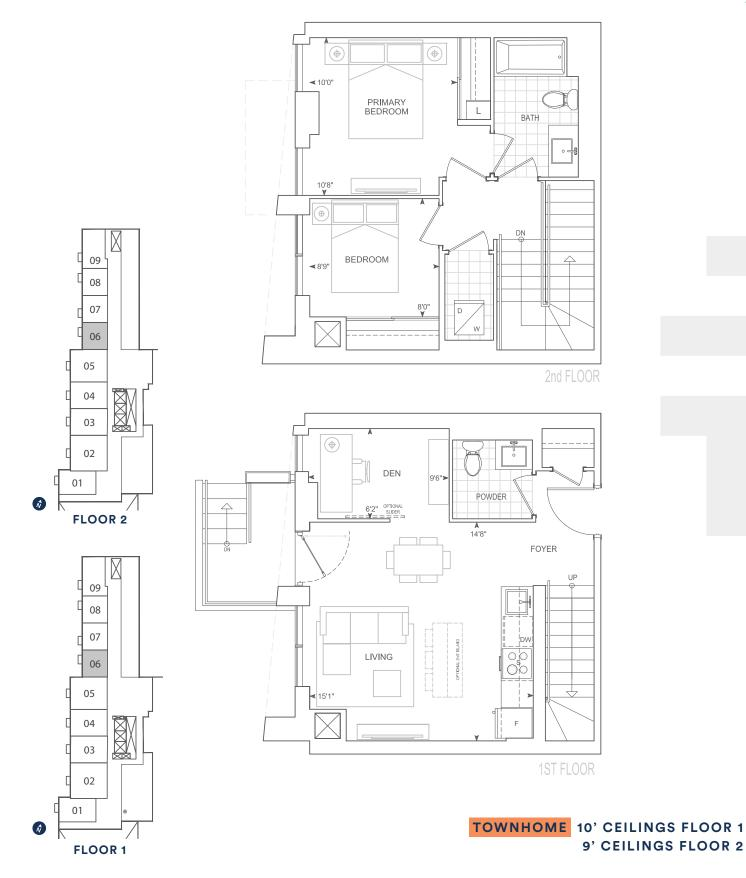
# E1227-BF PH 3 bedroom

**Barrier Free** 






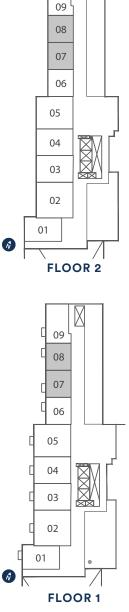
# PENTHOUSE 10' CEILINGS



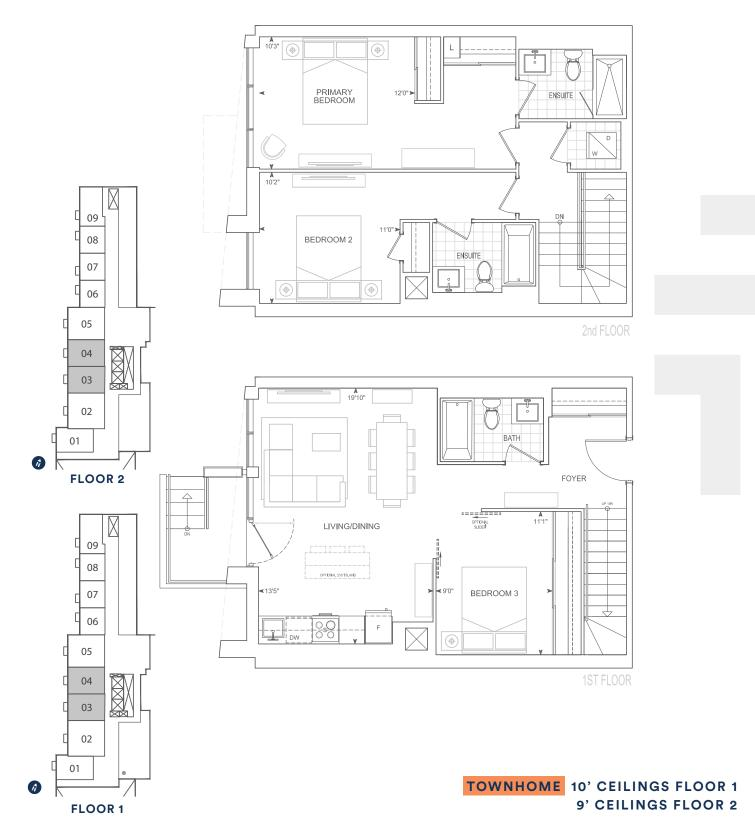
2 BEDROOM + DEN

# TH920 2 bedroom + den





#### TOWNHOME 10' CEILINGS FLOOR 1 9' CEILINGS FLOOR 2



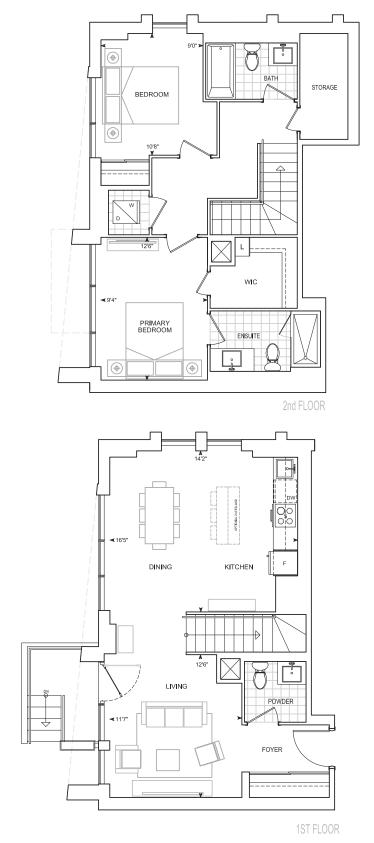
Dimensions, specifications, layouts, location of materials and fixtures, tile floor patterns and architectural detailing (including window size and location and door size, location and swing) are approximate only and are subject to change or modifications, without notice. Actual usable floor space varies from stated floor area. Orientation of suite may be reverse and Purchaser agrees to accept same. Balconies, terraces and patios are exclusive use common elements shown for display purposes only and location and size are subject to change without notice. All illustrations are artist concept only. The provisions of Schedule "X" of this Agreement, including Section 6 and 38 apply to this Schedule. E. & O.E. May 2023

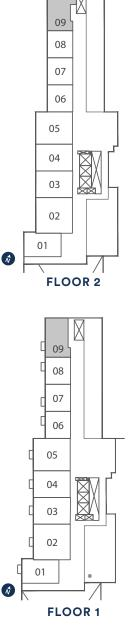
 $\langle \cdot \rangle$ 

TH1299

**3 BEDROOM** 

Exterior 23 sq.ft. Interior 1,315 sq.ft. Total 1,338 sq.ft.





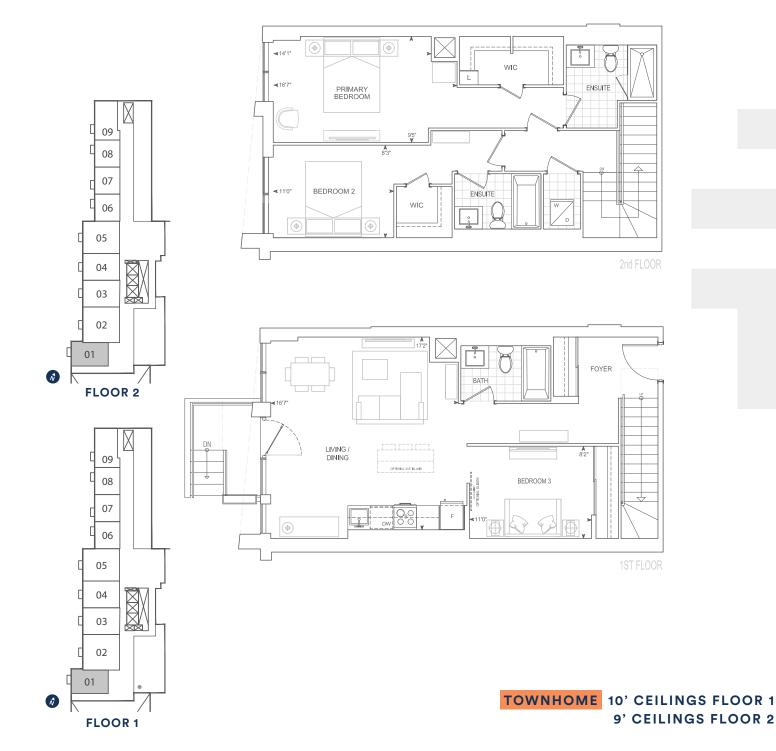
#### TOWNHOME 10' CEILINGS FLOOR 1 9' CEILINGS FLOOR 2

TH1315

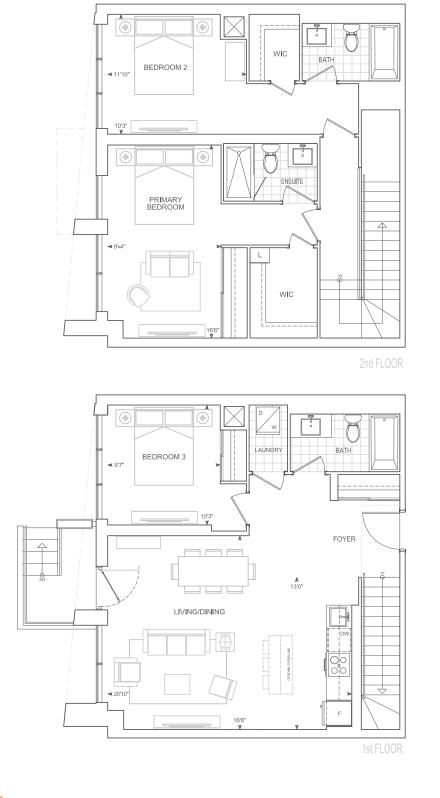
2 BEDROOM

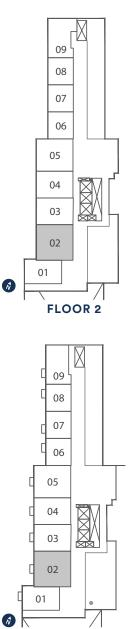


**3 BEDROOM** 



**Exterior** 23 sq.ft. **Interior** 1,531 sq.ft. **Total** 1,554 sq.ft.





**FLOOR 1** 

#### TOWNHOME 10' CEILINGS FLOOR 1 9' CEILINGS FLOOR 2

TH1531

**3 BEDROOM** 

**3 BEDROOM** 

